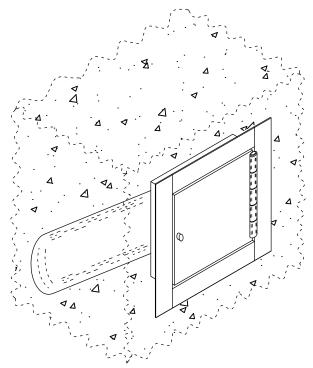
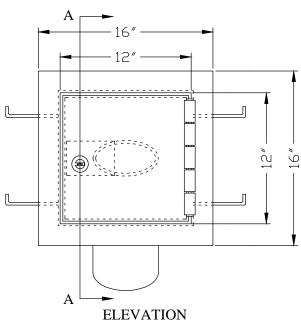
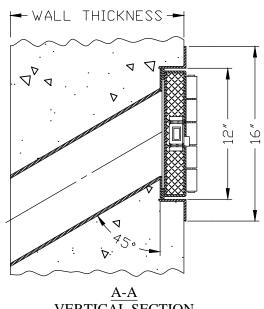
GS7040 ANGLED PIPE TEAR GAS PORT WITH HINGED DOOR





ANGLED PIPE TEAR GAS PORT

WITH HINGED AND LOCKABLE DOOR



VERTICAL SECTION
THROUGH ANGLED PIPE TEAR GAS PORT

SPECIFICATIONS ANGLED PIPE TEAR GAS PORT WITH HINGED DOOR

- Door: 3/16" steel plate hinged door with insulation
- Frame: 2"x2 1/2"x3/16" steel angle frame with 3/16" back plate welded to open side of frame.
- Angled pipe: Ø6"nom. steel pipe welded to back plate of door frame.
- Paracentric deadbolt lock.
- Smoke seals attached to back plate of frame.
- Finish: one coat of our standard shop applied rust inhibitive red primer.